

#### **GOVERNMENT OF KARNATAKA**

## **DEPARTMENT OF HEALTH & FAMILY WELFARE**

### COVID-19

### **MEDIA BULLETIN**

### DATE: 15.02.2023

The first case of Corona Virus infection, which has caused a pandemic resulting in catastrophic health implications and human miseries throughout the globe, was detected in state on 08.03.2020. It was a case of international traveler returning to Bengaluru Urban.

A robust surveillance system with elaborate contingency plan is in place for limiting the spread of the disease.

In the fight against COVID-19 pandemic an effective intervention in the form of COVID vaccination has been implemented in Karnataka since January 16<sup>th</sup> 2021 as per Government of India operational guidelines.

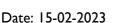
The state is addressing the ongoing challenge of COVID 19 through the 5 pillars of Management i.e., "Test- Track- Treat- Vaccinate and Adherence to COVID Appropriate Behaviour".

1	Today's Discharges	28
2	Total Discharges	4032834
3	Today's Tests Conducted	5403
4	Total Tests Conducted	70093015
5	New Cases Reported Today (14.02.2023, 00:00 to 23:59)	38
6	Total Active Cases	131
7	Today's Deaths Reported	1
8	Total Covid Deaths	40268
9	Total Positive Cases	4073275
10	Positivity Rate for the day (14.02.2023, 00:00 to 23:59)	0.70%
11	Weekly Total Positivity Rate <sup>#</sup>	0.57%
12	Case Fatality Rate (CFR) for the day (14.02.2023, 00:00 to 23:59)	2.63%
13	Weekly Case Fatality Rate <sup>#</sup>	0.37%

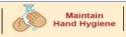
# From 09-02-2023 to 15-02-2023

		CUMULATIVE						
SI. No	Intl Airport							Positive since 2020
1	Bengaluru	27	4742	104	122	0	05	3616
2	Managaluru	4	399	11	0	0	0	678

	Particulars	Cumulative
Α	Total Passengers screened at Air ports	2400276
В	Total Passengers tested at Airports	73898









Source: CoWIN	N Portal district wise	report
	Day 760 (till 3:30 PM)	Cumulative (16.01.2021 to 15.02.2023)
Achievement of HCW 1st dose	O	766653
Achievement of HCW 2nd dose	0	767122
Achievement of HCW Precaution Dose	1	545175
Achievement of FLW 1st dose	0	946409
Achievement of FLW 2nd dose	0	949615
Achievement of FLW Precaution Dose	1	610653
Achievement of 12-14 years 1st dose	1	2325102
Achievement of 12-14 years 2nd dose	2	2150570
Achievement of 15-17 years 1st dose	1	2816375
Achievement of 15-17 years 2nd dose	2	2719777
Achievement of 18-44 years 1st dose	17	29396255
Achievement of 18-44 years 2nd dose	18	29575691
Achievement of 44-59yrs 1st dose	1	11601217
Achievement of 44-59yrs 2nd dose	1	11776578
Achievement of above 60 years 1st dose	2	7321548
Achievement of above 60 years 2nd dose	1	7450832
Achievement of 18+ years Precaution Dose	125	6711284
Achievement of 60+ years Precaution Dose	5	3711187
Achievement of > 45 years 1st dose	3	18922765
Achievement of > 45 years 2nd dose	2	19227410
Total 1st dose administered	22	55173559
Total 2nd dose administered	24	55390185
Total Precaution Doses administered	132	11578299
Total Achievement	178	122142043
Severe AEFIs	0	2
Serious AEFIs	0	23

# **LABORATORY DATA**

## Test done details -14-02-2023

Date	Rapid Antigen Detection Test	RT PCR & Other methods	Total Test	
Today	1939	3464	5403	
Cumulative Total (For 2023 till today)	123306	239161	362467	
Cumulative Total (For 2022)	3165442	9977684	13143126	
Cumulative Total (For year 2021)	6954678	35436679	42391357	
Cumulative Total (for year 2020)	3726803	10469262	14196065	
Cumulative Total (Tilldate)	13970229	56122786	70093015	

	Genome Sequencing COVID -19 Variants identified till date.											
SI.		March 2021- Dec-2021		Jan-2022- Dec-2022		Jan-23		Grand Total				
No.	VoC/VoI	VOC reported	% contribution	VOC reported	% contributio	VOC reported	% contribution	VOC reported	% contribution			
1	Alpha	156	3.50%	-	-	•		156	0.80%			
2	Beta	8	0.20%	-	-	-		8	0.04%			
3	Delta & its Sublineages	4027	90.70%	599	4.02%			4626	23.76%			
4	Others (ETA/kappa/ pango)	184	4.10%	961	6.45%	77	53.47%	1222	6.27%			
5	Omicron of Which	66	1.50%	13319	89.50%	67	46.52%	13452	69.11%			
5a	BA 1.1.529	62	93.90.%	1809	13.58%	2	2.98%	1873	13.92%			
5b	BA1	4	6.10%	132	0.99%			136	1.01%			
5c	BA2	-		9804	74.53%	5	7.46%	9909	73.66%			
5d	BA3	-	-	19	0.14%			19	0.14%			
5e	BA4	-	-	102	0.76%	0		102	0.75%			
5F	BA5	-	-	1132	8.49%		<u> </u>	1132	8.41%			
	(i) XBB			221	1.65%	60	89.55%	221	1.61%			
	Total	4441		14879		144		19464				

<sup>\*</sup>Data received from SSU.









## **Programmatic Updates**

## Mental Health Counselling Data (held on 14.02.2023)

No of patients counselled	Cumulative No of patients counselled			
15	2807942			

1	Karnataka has operationalised State Control Room & District Control Room for real time monitoring, address COWIN portal issues, AEFI queries and media scanning.							
02	"Corona Watch" Mobile AP-P- can be downloaded from <a href="https://covid19.karnataka.gov.">https://covid19.karnataka.gov.</a> in In this app you can see							
	the spots visited by Positive Patients up to 14 days Prior to testing Positive. Also, it shows the nearest First							
	Respondent Hospitals and Helpline numbers.							
03	During the COVID-19 lockdown period, for assisting public on fever, cold, cough & respiratory Problems							
	a unique helpline Number 14410 called "Apthamitra" has been started by Government of Karnataka. 210 lines							
	have been reserved for receiving calls of COVID-19.							
04	To know the Result of the Covid test using SRF ID, please followthe link-							
	https://www.covidwar.karnataka.gov.in/service1							

Appeal to Public: Any individual who has been in personal contact with COVID-19 infected person must remain in Home Isolation irrespective of having any symptoms or not. Also, should self-notify if symptomatic to nearest Government Hospital or free call "Aptamitra" Helpline 14410. Follow COVID appropriate behavior such as maintain personal hygiene, wear mask covering both nose and mouth, use tissue paper/handkerchief while coughing or sneezing, frequently wash hands with soap and water or use hand sanitizer, maintain social distance and avoid attending mass social gatherings etc.,

All the Guidelines and Advisories are available at State Health and Family Welfare Department Website:

https://karunadu.karnataka.gov.in/hfw/kannada/Pages/covid-19.aspx

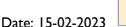
Govt. of Karnataka Official COVID-19 Information Website:

http://covid19.karnataka.gov.in

Date: 15-02-2023

## **COVID-19 Vaccination Program Information:**

#### District wise COVID-19 vaccination coverage Cumulative till 15.02.2023, 3:30 PM (Source: District wise coverage in CoWIN Portal) District Achievement of 45+ years Total Achievement of 60+ years Total Doses 2nd Dose 1st Dose 2nd Dos 1st Dose 2nd Dose 1st Dose 2nd Dose 1st Dose 2nd Dose 1st Dose 1st Dose 2nd Dose 1st Dose 2nd Dose Precaution Dose SLNo BBMP Belagavi Mysore Bellary Tumkur Kalaburgi Vijayapura Dakshina Kannada Dharwad Hassan Bagalkot Mandya Raichur Bangalore Urban Chitradurga Shimoga Bidar Davanagere Haveri Koppal Uttar Kannada Udupi Chikkaballapur Yadgir Bangalore Rural Ramanagara Chikamagalur Gadad Chamaraianaga Kodagu Total 2325102 2150570












	Districtwise Abstract of COVID-19											
SI. No	District Name	Today's Positives	Total Positives	Today's Discharges	Total Discharges	Total Active Cases	Today's Reported Covid Deaths	Total Covid Deaths	Death due to Non-Covid reasons			
1	Bagalakote	0	41209	0	40840	0	0	369	0			
2	Ballari	1	117398	1	115607	2	0	1787	2			
3	Belagavi	0	101831	0	100823	0	0	1006	2			
4	Bengaluru Rural	2	80388	0	79474	2	0	912	0			
5	Bengaluru urban	21	1877723	12	1860649	83	0	16990	1			
6	Bidar	0	30057	0	29633	0	0	420	4			
7	Chamarajanagara	0	44381	0	43842	0	0	528	11			
8	Chikkaballapura	2	56183	0	55715	5	0	462	1			
9	Chikkamagaluru	0	58084	0	57677	0	0	407	0			
10	Chitradurga	4	46605	0	46359	4	0	242	0			
11	Dakshina Kannada	0	137198	0	135334	2	0	1852	10			
12	Davanagere	0	58183	0	57555	0	0	628	0			
13	Dharwada	1	86398	0	84978	4	0	1409	7			
14	Gadag	0	30698	0	30359	0	0	339	0			
15	Hassana	0	145839	2	144527	1	0	1309	2			
16	Haveri	0	27229	0	26554	0	1	675	0			
17	Kalaburagi	0	77653	0	76762	0	0	891	0			
18	Kodagu	0	50876	1	50520	1	0	354	1			
19	Kolara	1	64236	1	63563	6	0	667	0			
20	Koppala	0	41591	0	41046	0	0	545	0			
21	Mandya	2	102463	1	101747	4	0	712	0			
22	Mysuru	1	234015	0	231434	8	0	2573	0			
23	Raichuru	0	46333	1	45962	2	0	369	0			
24	Ramanagara	0	31328	0	30979	0	0	349	0			
25	Shivamogga	2	84691	1	83539	6	0	1145	1			
26	Tumakuru	0	160878	0	159655	0	0	1223	0			
27	Udupi	0	96458	0	95908	0	0	550	0			
28	Uttara Kannada	1	72055	8	71235	1	0	819	0			
29	Vijayapura	0	41233	0	40711	0	0	522	0			
30	Yadagiri	0	30025	0	29814	0	0	211	0			
31	Others*	0	36	0	33	0	0	3	0			
	Total	38	4073275	28	4032834	131	1	40268	42			













# **Annexure – I**

Today's Discharges								
Sl.No	District Name	Total	Patient Number*					
1	Bagalakote	0	0					
2	Ballari	1	4129551					
3	Belagavi	0	0					
4	Bengaluru Rural	0	0					
5	Bengaluru Urban	12	4129474 4129483 4129499 4129515 4129538 4129560 4129570 4129579 4129582 4129583 4129568 4129584					
6	Bidar	0	0					
7	Chamarajanagara	0	0					
8	Chikkaballapura	0	0					
9	Chikkamagaluru	0	0					
10	Chitradurga	0	0					
11	DakshinaKannada	0	0					
12	Davanagere	0	0					
13	Dharwada	0	0					
14	Gadag	0	0					
15	Hassana	2	4129541 4129548					
16	Haveri	0	0					
17	Kalaburagi	0	0					
18	Kodagu	1	4129459					
19	Kolara	1	4129558					
20	Koppala	0	0					
21	Mandya	1	4129611					
22	Mysuru	0	0					
23	Raichuru	1	4129561					
24	Ramanagara	0	0					
25	Shivamogga	1	4129572					
26	Tumakuru	0	0					
27	Udupi	0	0					
28	Uttara Kannada	8	4129562 4129563 4129564 4129566 4129571 4129574 4129575 4129576					
29	Vijayapura	0	0					
30	Yadagiri	0	0					
	Total	28						

<sup>\*</sup> Patient numbers are State P Code









## Annexure – 2

	Today's Reported COVID-19 Deaths: 01											
SI. No	District	State P No.	Age in Yrs	Sex	Descri ption	Symptoms	Co- Morbidities	DOA	DOD	Place of Death		
1.	Haveri	4129649	48	MALE	ILI	COUGH	CKD	12-02-2023	13-02-2023	Designated Hospital		







Date: 15-02-2023